How to Draw Jon!

If you can draw these items:

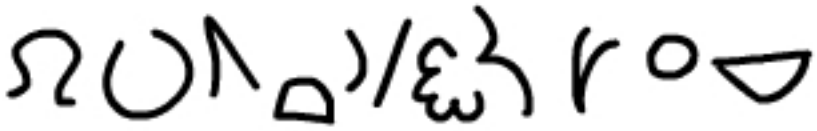

Then, you can draw Jon!

1 Draw the shape of Jon's head.

2 Add his round body.

3 Draw two long pointy ears on his head.



4 Add in Jon's legs and feet.



5 Use lines to show the beginning of Jon's six arms.

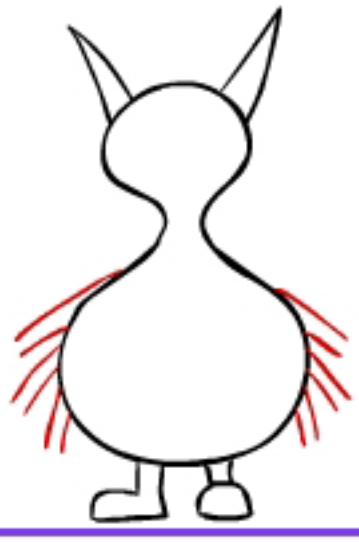

6 Draw 6 cute hands with 4 fingers each.

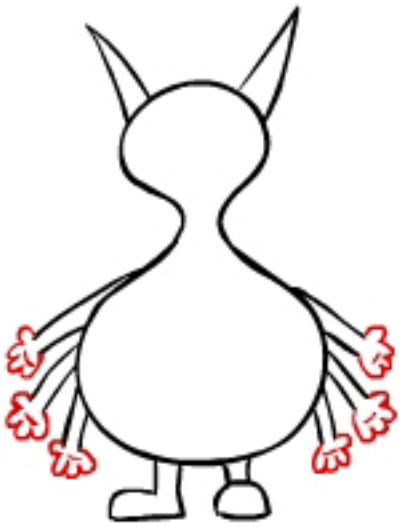

7 Draw the start of Jon's cool wings with a straight line and a slightly curved line.

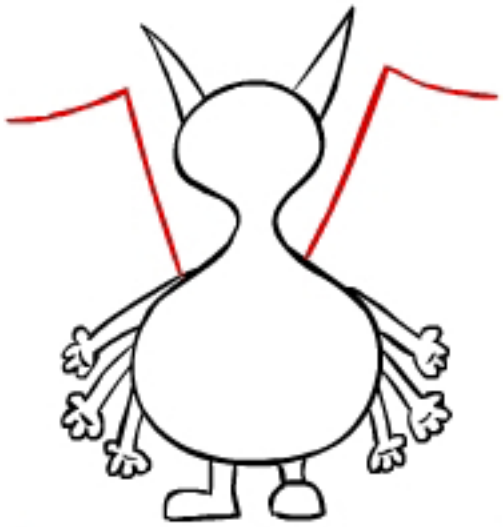

8 Add the rest of the wings.

9 Using a straight line and some curved lines, draw Jon's mouth, nose, and teeth.



10 Add in Jon's eyes and the bottom of his mouth.

11 Lightly draw in your designs for his body and wings.

12 Color Jon's body and wings.

13 Add in Jon's black spots.